July 2012

POWERTECH URANIUM CORP.

Advancing Towards Uranium Production

TSX: PWE Frankfurt: P8A

www.powertechuranium.com

Safe Harbour Statement

Certain statements in this presentation are forward-looking statements, which reflect the expectations of management regarding the Company's future operations. Forward-looking statements consist of statements that are not purely historical, including any statements regarding beliefs, plans, expectations or intentions regarding the future. Such statements are subject to risks and uncertainties that may cause actual results, performance or developments to differ materially from those contained in the statements. No assurance can be given that any of the events anticipated by the forward-looking statements will occur or, if they do occur, what benefits the Company will obtain from them. These forward-looking statements reflect management's current views and are based on certain expectations, estimates and assumptions which may prove to be incorrect. A number of risks and uncertainties could cause our actual results to differ materially from those expressed or implied by the forward-looking statements, including: (1) a downturn in general economic conditions in North America and internationally, (2) the inherent uncertainties and speculative nature associated with uranium exploration, (3) a decreased demand for uranium, (4) any number of events or causes which may delay or cease exploration and development of the Company's property interests, such as environmental liabilities, weather, mechanical failures, safety concerns and labour problems; (5) the risk that the Company does not execute its business plan, (6) inability to retain key employees, (7) inability to finance operations and growth, (8) inability to obtain all necessary environmental and regulatory approvals, (9) an increase in the number of competitors with larger resources, and (10) other factors beyond the Company's control. These forward-looking statements are made as of the date of this presentation and the Company assumes no obligation to update these forward-looking statements, or to update the reasons why actual results differed from those projected in the forward-looking statements. Additional information about these and other assumptions, risks and uncertainties are set out in the "Risks and Uncertainties" section in the Company's MD&A filed with Canadian security regulators.





Investment Highlights

Emerging, "Near-Term" uranium producer. Projected construction – 2013. Focused on U.S. market.

- Revitalized capital structure
- Exploring & developing >60,000 acres in the Northern Plains of the United States
- World-wide uranium expertise (200+ yrs)
- Permitting-stage projects Dewey-Burdock permits and license
 - applications filed
 - Centennial applications ready to be completed and filed
- Large uranium resource base:
 - 16.2M lbs Indicated
 - 6.6M lbs Inferred
- Further historical resources within both project areas for future development (non N.I. 43-101 compliant)
- Advanced exploration properties for future development





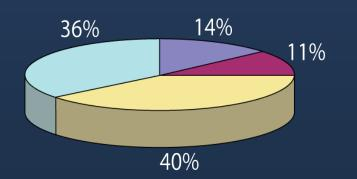
Share, Capital and Cash Position

(As of March 31, 2012)	
Shares Outstanding	103.3M
Stock Options and Warrants ¹	30.8M
Deferred Payment Shares ²	12.5M
Fully Diluted	146.3M
Market Cap (June 13, 2012)	C\$13.4M
Cash (March 31, 2012)	C\$3.2M
Deferred Payment to Synatom ²	C\$0M

¹ Options: weighted average exercise price of \$1.72 per share. Warrants: 23.9M at \$0.60 and 3.1M at \$0.47

² Principle—\$7.5M. Interest-free. Assumes payment will be made in shares. Due at the earlier of March 15, 2013 or six months following receipt of all permits on Dewey Burdock. Payable in shares (at minimum share price of \$0.60) or cash at company's discretion. Can be pre-paid in cash at any time.

Approximate Share Ownership







Production/Cash Flow Pipeline

- Goal: Bring at least one new project on stream every 5-7 years
- Long-term Objective: Sustainable production @ 2-4 million lbs/year

<u>Near-term Production</u> Dewey-Burdock

Initial Stage Permitting

Centennial

Advanced Exploration Aladdin Dewey-Terrace Powder River Basin

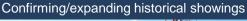
Targeting potential roll-front deposits





Completing permitting process to production









Officers & Directors

Richard Clement Jr., P.G., MSc., – President, CEO & Director

- >40 years' experience in uranium corporate management
- Includes uranium exploration, development, production in U.S. and Australia

Thomas Doyle – *Vice President Finance, CFO & Director*

- >25 years' experience financing international and domestic resource projects

Greg Burnett, MBA, BASc. – Vice President Administration & Director

 >20 years' experience in structuring and financing public market transactions and public company management

Douglas Eacrett, CA, LL.B. – *Independent Director*

- >20 years' experience in corporate securities law, 30 years' experience as a Chartered Acct.

Malcolm Clay, BA, FCA – Independent Director

 >25 years' experience as a Partner of KPMG Chartered Accountants, former non-executive Chairman of KPMG Canada

John Dustan, MBA – Independent Director

 more than 20 years' experience in corporate oversight and governance as an advisor and director of numerous public and private sector groups.



Technical Team

Jim Bonner, P.G., BSc. – Vice President Exploration

- >35 years' experience in uranium industry
- Exploration Manager for Union Pacific Railroad's Rocky Mountain Energy

Richard Blubaugh, MAPA, BASc., Biology – V.P. Health, Safety & Environmental Resources

- >25 years' experience project and program management
- In-depth experience in permitting and environmental management, working with state & federal agencies

Frank Lichnovsky – P.G., BSc., Chief Geologist

- >40 years' experience in uranium exploration, development & production
- Worked in both U.S. and Australia

John Mays, P.E., BSc., Chemical Engineering – Vice President Engineering

- >20 years experience in design, construction, operation of ISR mines worldwide
- Former Chief Insitu Mining Engineer, Urasia Energy Ltd. Former Superintendent of Wellfield Construction, Power Resources, Smith Ranch/ Highland Uranium Project

Mark Hollenbeck, P.E., BSc. Chemical Engineering – *Project Manager, Dewey Burdock*

- >15 years' experience in the energy producing industries
- Elected to South Dakota House of Representatives from 1989 1994, and mayor of Edgemont from 2001 2006





Advisory Board

Dr. Charles Groat, PhD. Geology – Technical Advisor

- Past Director of the U.S. Geological Survey
- New Director of the Center for International Energy & Environmental Policy at the University of Texas, Austin
- Jackson Chair in Energy and Mineral Resources at the Jackson School of Geosciences

Anthony J. Thompson, Esq. – Technical Advisor

- Primary Outside Counsel to the American Mining Congress, now the National Mining Association for Radioactive Waste Issues
- Appointed by President Bush in 1992 to the National Risk Assessment and Management Commission
- Practice includes Legislation and Regulatory Counseling Involving Compliance with Environmental and Natural Resources Law and Regulations, Risk Assessment, Management, and Occupational Health and Safety





Summary of Projects





Dewey Burdock

- 6.7M lbs U₃O₈ Indicated
- 4.5M lbs U₃O₈ Inferred

Centennial

- 9.5M lbs U₃O₈ Indicated
- 2.1M lbs U₃O₈ Inferred

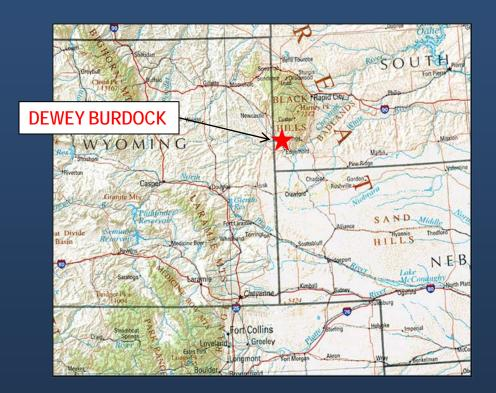
Project Acreage

- Dewey-Burdock 17,800
- Centennial 7,100
- Dewey Terrace 13,000
- Aladdin 15,000
- Powder River Basin 6,000
- Colony 1,300
- Total Acreage60,200





Dewey Burdock Project, South Dakota

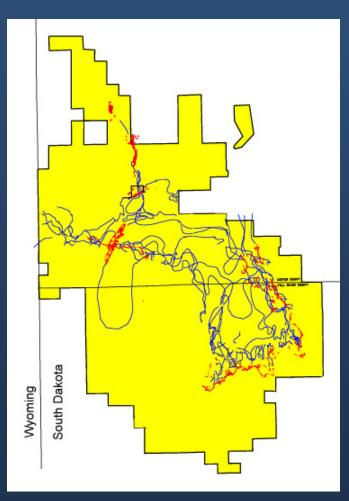




- Edgemont uranium district discovered in the 1950's
- Company controls U.S. claims, private minerals and surface covering 18,000 acres
- Previous operator Tennessee Valley Authority (TVA) drilled more than 4,000 drill holes
- Powertech acquired data through private purchase
- 88 miles of measured ore trends—only 18 miles drilled to date
- Predecessor company estimated potential for 25 million pounds



Dewey-Burdock Project, South Dakota



N.I. 43-101 Resource Estimate (March 2010):

- 6.7M lbs Indicated (0.214% U₃O₈)
- 4.5M lbs Inferred (0.179% U₃O₈)

Preliminary Economic Assessment (April 2012):

- NPV = US\$109.1 million @ 8% DCF*
- IRR = 48%
- Cash Operating Cost = US\$33.31/lb. U₃O₈
- Capital Cost (Phase I) = US\$54.3 million
- Life of Mine 9 years, Producing 8.4 million lbs
- Payback = 4th Quarter Production Year 2
- Annual production of ~1,000,000 lbs U₃O₈

*Using US\$65/lb U_3O_8



Location of main oxidation fronts, areas of dense drilling

11

Dewey-Burdock Project, Enhanced Economics

 The following table summarizes the significant improvements of the recent Dewey-Burdock PEA over the study completed by Powertech in June 2010.

July 2010 PEA	April 2012 PEA
NPV = US\$55.4 million @ 8% DCF; US\$65 U_3O_8	NPV = US\$109.1 million @ 8% DCF; US\$65 U_3O_8
IRR = 27%	IRR = 48%
Cash Operating Cost = US\$34.90/lb U ₃ O ₈	Cash Operating Cost = US 33.31 /lb U ₃ O ₈
Capital Cost (Phase I) = US\$65 million	Capital Cost (Phase I) = US\$54.3 million
Life of Mine 9 years, producing 8.4 million lbs	Life of Mine 9 years, producing 8.4 million lbs
Payback = 1 st quarter production Year 4	Payback = 4 th quarter production Year 2

- The improved economics can be attributed to the following key changes:
 - Modified mine planning sequence resulting from significant development work and hydrologic data gathered by Powertech and consultants over the past two years
 - > Revised royalty scheme on certain lands containing a significant portion of the resources
 - > 5-year tax holiday on surface facilities from Fall River where the main plant is to be located
- Significant potential remains to further improve project economics through expansion of the resource base



Dewey-Burdock Project Permitting Process

- The following points summarize the best estimates of the Nuclear Regulatory Commission ("NRC") staff as of April 1, 2012:
 - > June 2012: Draft license
 - > August 2012: Safety Evaluation Report
 - > August 2012: Draft Supplemental Environmental Impact Statement ("SEIS")
 - > Jan-May 2013: Final SEIS and NRC License:
- The other agencies with permitting oversight have indicated that their permits will be forthcoming within the same timeframe as estimated by the NRC for the final NRC License





Centennial Project, Colorado



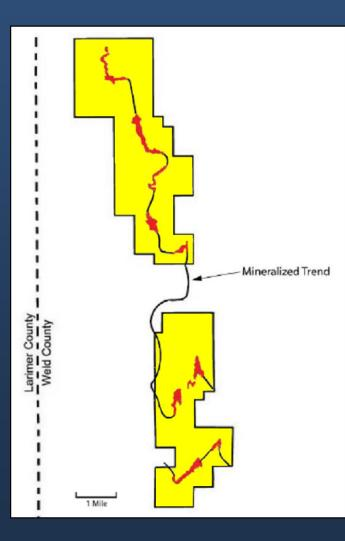
- Discovered in 1970s.
- Powertech purchased 5,760 acres of uranium rights and historical data from Anadarko Petroleum.
- Total Project holdings of 7,100 acres of uranium rights.
- Over 3,500 drill holes with >1,000,000 ft of drilling.







Centennial Project, Colorado



N.I. 43-101 Resource Estimate (March 2010):

- 9.5M lbs Indicated (0.09% U₃O₈)
- 2.1M lbs Inferred (0.09% U₃O₈)

(reflects the terminated Diehl and Varra options)

Preliminary Economic Assessment (August 2010)*:

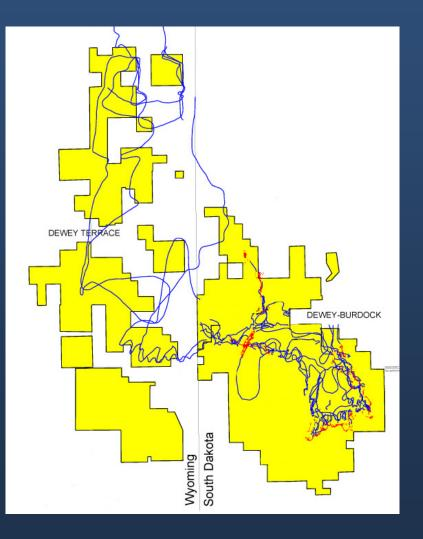
- Annual production of 700,000 lbs U₃O₈
- 14 year mine life
- US\$34.95/lb U₃O₈ operating cost
- US\$71.1M initial capex
- Pre-tax NPV (8%): US\$51.8M
- Pre-tax IRR: 18%

Permitting Status:

- All baseline studies complete, permit applications ready to be completed and filed
- * Using US\$65/lb U_3O_8 . Subject to re-evaluation based on termination of Diehl and Varra options covering 1.1M lbs of uranium



Dewey-Terrace Project, Wyoming

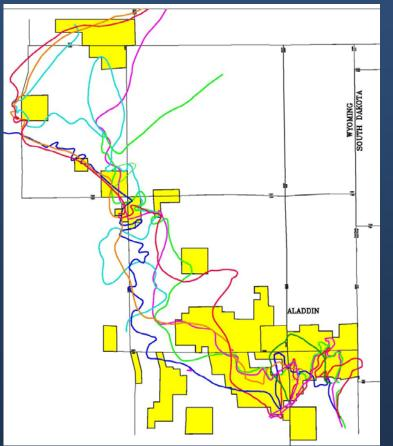


- Powertech acquired 13,000 acres of federal mining claims and state mining leases along historic mineralized trends.
- Trends defined by TVA & Teton Exploration as extensions of Dewey Burdock.
- Acquired Teton exploration data 298 drill holes, 208,500 feet logged, drill hole record sheets for over 494 holes.
- Powertech completed 20-hole confirmation program. Drilling and coring confirms historical resources.





Aladdin Project, Wyoming



- Powertech acquired 15,000 acres of federal mining claims, state mining leases and privately-owned leases along historic mineralized trends.
- Same host unit as Dewey Burdock.
- Acquired historical Teton Exploration data: 589 drill holes with 222,000 feet logged, record sheets for over 1,800 holes.
- 60 drill hole exploration program completed, confirms historical data.
- NI 43-101 Report (June 21 2012) identified 1,038,023 lbs Indicated Resources, contained in 466,232 tons averaging 0.111% U₃O₈. Additional 101,255 lbs of Inferred Resources identified, contained in 42,611 tons averaging 0.119% U₃O₈.
- NI 43-101 report also identified potential 5.0 to 11.0 million lbs of uranium (.20 GT cut-off), averaging 0.11% - 0.12% U₃O₈. Grade and quantity of this potential conceptual in nature.



Uranium & Nuclear Energy in the USA

The future of U.S. uranium mining

- Approximately 90% of U.S. uranium production in 2006 came from ISR mines U.S. Energy Administration Information
- Nuclear power accounted for about 20% of the total net electricity generated in the United States in 2010 -U.S. Energy Information Administration
- Owners and operators of U.S. civilian nuclear power reactors purchased the equivalent of 47 million pounds of uranium in 2010. Only 8% of delivered uranium came from the United States - U.S. Energy Information Administration
- ISR mining accounted for approximately 41% of global uranium production in 2010, up from 21% in 2004 World Nuclear Association
- Powertech's Dewey Burdock project is one of the highest grade ISR projects in the development pipeline in the U.S.

		GT	NI 43-101 Resource (M lbs)			Annual	Mine	
Company	Project	Cutoff	M&I	Grade	Inferred	Grade	Production ¹	Life (yrs)
Powertech	Dewey-Burdock	0.5	6.68	0.214%	4.53	0.179%	1,000,000	9
Powertech	Centennial	0.2	10.37	0.090%	2.33	0.090%	700,000	14
Uranerz	Nichols Ranch	0.2	2.95	0.114%	0.00	0.000%	620,000	5.25
UR Energy	Lost Creek	0.3	9.80	0.058%	1.10	0.076%	1,000,000	6.5
Peninsula Energy	Lance	0.2	11.25	0.045%	30.18	0.041%	2,100,000	
Uranium Energy	Goliad	0.3	5.48	0.050%	1.50	0.050%	n/a	n/a
Uranium Energy	Palangana	0.5	1.06	0.135%	1.15	0.176%	n/a	n/a

Selected U.S. ISR Uranium Development Projects

¹ Forecast taken from the most recent publically available technical report

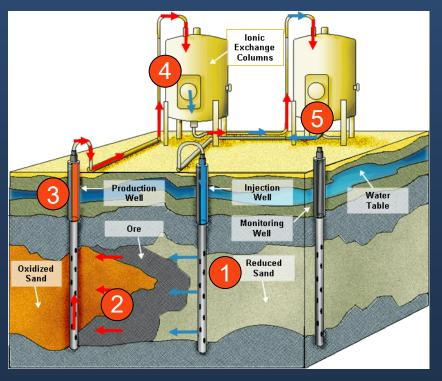


In-Situ Recovery Mining

Cost efficient: lower capital costs and less equipment

 Lower operating costs with fewer personnel: 75 workers per 1 million lbs. of uranium produced, conventional mining requires more than 500 workers per 1 million lbs

Minimal environmental impact



- 1
 - Oxygenated groundwater injected into ore-bearing sandstone.
 - Fluids dissolve uranium as they pass through the ore zone.



Pregnant solutions brought to surface by production wells.



- Uranium is extracted in Ion exchange columns.
- 5 Stripped fluids re-oxygenated and reinjected into the wellfield.

Recycling fluids through the wellfield is an efficient, non-consumptive use of groundwater. Up to 90% of in-place uranium is recovered.



Why Own Powertech?

1) Project Pipeline

- 2 Advanced Stage Permitting Projects
- Uranium production targeted for 2014
- Additional advanced-stage exploration projects

2) >150 Years Experience

- Uranium Finders
- Permitting
- Design, Construction & Operation

3) Focused Effort

- ISR properties
- U.S. concentration
- Highest demand for uranium

4) Undervalued relative to U.S. ISR peer group





Powertech Uranium Corp.

Head/Corporate Office: Powertech Uranium Corp. Investor Relations Tom Doyle Suite 3023, Three Bentall Centre 595 Burrard Street, PO Box 49212 Vancouver, B.C. V7X 1K8 Tel: (604) 685-9181 Fax: (604) 685-9182

Operations Office: Powertech (USA), Inc. Suite #140, 5575 DTC Parkway Greenwood Village, Colorado USA 80111 Tel: (303) 790-7528 Fax: (303) 790-3885 Main Exploration Office: Powertech (USA) Inc. 8910 Adams St. Albuquerque, NM USA 87113 Tel: (505) 821-6007 Fax: (505) 821-8006

www.powertechuranium.com

